

# 6<sup>11</sup> Polycrystalline PV module 60 cells

## Power Output: 270 - 295 Watt Max. Efficiency: 18.1%

High Mechanical Load Certified to withstand high wind and snow loads up to 5400Pa

Outstanding Temperature Coefficients Reduces power loss for solar modules operating in high temperature climates

Anti-reflective Surface Increases the panel's exposure and efficiency of converting sunlight into energy

Universal Design Compatible with residential, commercial and ground-mounted installations

Excellent Low-Light Performance

Salt Mist and Ammonia Resistant Certified by Bureau Veritas to withstand usage near coastal environment

PID resistant Designed to minimise cell degradation in extreme environments

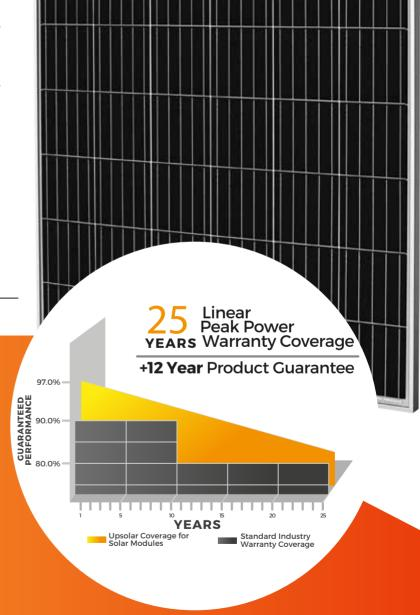
🚾 61215 🔲 c@us 🕬 CE 🏝 👰 🚇

### Secure Investment

Upsolar provides exceptional product coverage for all modules to ensure our customers achieve superior long-term value from their solar installations. To further improve our product warranty, which covers unanticipated module damage, we've recently expanded our terms from a 10-year period to a 12-year period.

In addition, Upsolar offers a 25-year performance guarantee known as the Linear Module Warranty. Whereas traditional policies feature a single trigger point leading to drastic coverage reductions after just 10 years, Upsolar's coverage more accurately corresponds to system performance, providing coverage for over 25-years.

Overall, our goal is to deliver not only top-notch modules, but also peace of mind, for decades to come.



\*Upsolar has expanded its manufacturing operations in Asia, Europe and North America, keeping its modules duty-free in the event of new CVD or AD policies. Please ask about pricing, payment terms and conditions to meet your needs.

### Poly Series | 6" PV Module 60 cells

#### **Electrical Characteristics**

MODEL	UP-M270P	UP-M275P	UP-M280P	UP-M285P	UP-M290P	UP-M295P
Max Power Pm (Wp)	270	275	280	285	290	295
Max Power Voltage Vm (V)	31.4	31.6	31.8	32.0	32.2	32.4
Max Power Current Im (A)	8.60	8.70	8.81	8.91	9.02	9.10
Open-Circuit Voltage Voc (V)	38.6	38.7	38.9	39.0	39.2	39.6
Short-Circuit Current Isc (A)	8.88	8.98	9.09	9.20	9.35	9.46
Module Efficiency	16.6%	16.9%	17.2%	17.5%	17.8%	18.1%
Maximum System Voltage (V)	1000(IEC)/1000(UL), 1500(IEC)/1500(UL)					
Power Tolerance	O/+3%					
Series Fuse Rating (A)	20A					

STC: Irradiance 1000 W/m², Module temperature 25°C, AM=1.5

#### **Components & Mechanical Data**

Front Glass	High Transparency Tempered Glass 0.125" // 3.2 mm	
Junction Box	IP 65 or above	
Bypass Diode	3 diodes	
Output Cables	1.0 m // IEC, UL approved (4 mm², 12AWG) (PV Wire Type)	
Connectors	MC4 compatible (IP67, IEC and UL approved)	
Frame	Anodized aluminium alloy type 6063-T5	
Encapsulation Material	EVA (0.018" // 0.45 mm ± 0.001" // 0.03 mm thickness)	
Back Sheet	White multilayer polymer film	
Temperature Range	-40°F to +194°F // -40°C to +90°C	
Max Load	75 lbs / ft² (UL Standard) // 5400 Pa (IEC Standards)	
Impact Resistance	Steel ball - 1.18 lbs // 535 g dropped from 51" // 1.3 m high	

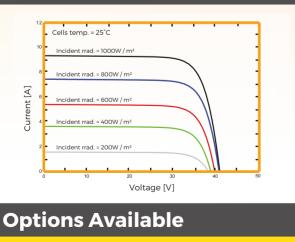
#### **Specifications**

Cells	Polycrystalline silicon solar cells 6" x 6" // 156 mm x 156 mm
Number of Cells	60 (6 x 10)
Dimensions ( in // mm )	64.57 x 39.06 x 1.38 // 1640 x 992 x 35
Weight ( lb // kg )	40.8 // 18.5

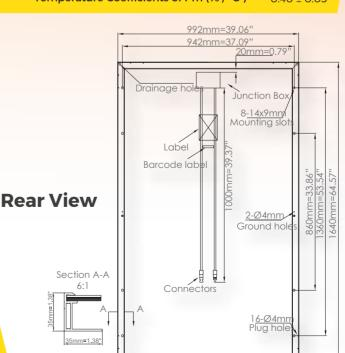
#### **Temperature Coefficients**

NOCT ( °C )	45 ± 2
Temperature Coefficients of lsc (% / $^\circ$ C )	0.05 ± 0.01
Temperature Coefficients of Voc (% / °C )	-0.30 ± 0.02
Temperature Coefficients of Im (% / °C )	-0.02 ± 0.02
Temperature Coefficients of Vm (% / °C )	-0.42 ± 0.03
Temperature Coefficients of Pm (% / °C )	-0.40 ± 0.05

#### **IV Curves**



SolarEdge Integrated



Upsolar is not responsible for damages caused by errors or omissions on this data sheet. All information is subject to change without notice.